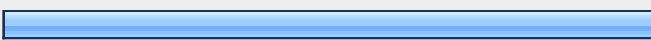




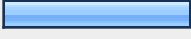
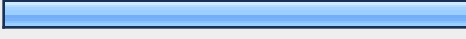





Electronics Waste Task Force

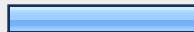
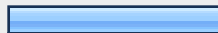
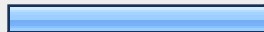
1. Contact info:			
		Response Percent	Response Count
Name		100.0%	26
Email		100.0%	26
Phone		100.0%	26
City/County		100.0%	26
Position		100.0%	26
		<i>answered question</i>	26
		<i>skipped question</i>	2

2. Are you responding as a...			
		Response Percent	Response Count
City/town manager		0.0%	0
City/town employee		0.0%	0
County employee		28.6%	8
City/town council		0.0%	0
County commissioner		71.4%	20
Unincorporated area		0.0%	0
		Other (please specify)	0
		<i>answered question</i>	28
		<i>skipped question</i>	0

3. Is electronics waste disposal (TVs, computers, monitors, hand held devices, etc.) a high priority issue in your community?			
		Response Percent	Response Count
It is a high priority		21.4%	6
It is a medium level priority		50.0%	14
It is low priority		28.6%	8
It is not a consideration for us		0.0%	0
Comments?			6
answered question			28
skipped question			0

4. Does your community/county have any special electronics collection events?			
		Response Percent	Response Count
Yes		57.1%	16
No		39.3%	11
Not Sure		3.6%	1
If yes, could you please describe the events? (who hosts them, who pays, where are they held, etc.)			16
answered question			28
skipped question			0




5. Is there an electronics collection site in your area?			
		Response Percent	Response Count
Yes		32.1%	9
No		60.7%	17
Not sure		7.1%	2
If yes, can you please describe it (is it a city site, a county site, located at the landfill, located at a private business, etc.)?			11
<i>answered question</i>			28
<i>skipped question</i>			0






6. Do any businesses (for example Best Buy) take back electronics waste in your area?			
		Response Percent	Response Count
Yes		28.6%	8
No		32.1%	9
Not sure		39.3%	11
If yes, do you know who?			8
<i>answered question</i>			28
<i>skipped question</i>			0







7. How do you feel about the following possible electronics waste programs?						
	Strongly support	Somewhat support	Neutral	Somewhat oppose	Strongly oppose	Response Count
Deposit program (like with waste tires) where the COUNTY/CITY uses the deposits to help cover cost of an electronics waste program	26.9% (7)	23.1% (6)	30.8% (8)	7.7% (2)	11.5% (3)	26
Deposit program (like with waste tires) where the ELECTRONICS WASTE PRODUCERS (i.e. Dell, Intel, Samsung) use the deposits to help cover cost of an electronics waste program	19.2% (5)	46.2% (12)	15.4% (4)	3.8% (1)	15.4% (4)	26
A disposal ban making it illegal to dispose of electronics waste in the trash or landfill	36.0% (9)	28.0% (7)	4.0% (1)	20.0% (5)	16.0% (4)	25
An Statewide outreach/education program to inform Coloradans about electronics waste	56.0% (14)	36.0% (9)	4.0% (1)	4.0% (1)	0.0% (0)	25
Nothing- the status quo is good	9.1% (2)	13.6% (3)	13.6% (3)	22.7% (5)	40.9% (9)	22
How do you think your town council / county commission would feel about the above programs? The same as you or different?						21
	answered question					27
	skipped question					1

8. How would you like to see funding raised for any e-waste programs?	
	Response Count
	21
	answered question
	21
	skipped question
	7





9. Which of the following funding methods might you support (your "top two")?				
	1st choice	2nd choice	Lower than top 2	Response Count
Deposit fee paid directly by purchaser of the electronic equipment	42.1% (8)	31.6% (6)	26.3% (5)	19
Manufacturers of electronics pay	55.6% (10)	27.8% (5)	16.7% (3)	18
Percentage or fixed fee on sale of electronics sold in state	11.1% (2)	33.3% (6)	55.6% (10)	18
Other (specify)	85.7% (6)	0.0% (0)	14.3% (1)	7
			Other (please specify)	9
	answered question			25
	skipped question			3

10. Do you feel there should be more regulation/restrictions placed on electronics recyclers to ensure that they follow sustainable and environmentally responsible practices when recycling or processing electronics waste (US and internationally)?				
			Response Percent	Response Count
Yes			44.4%	12
No			29.6%	8
Not sure			25.9%	7
			Comments?	12
	answered question			27
	skipped question			1



11. Who should be responsible for delivering the electronics recycling program?			
		Response Percent	Response Count
Municipalities		7.7%	2
Counties		15.4%	4
Sellers of electronic equipment		19.2%	5
Manufacturers of electronic equipment		34.6%	9
Others (describe)		23.1%	6
		Other (please specify)	11
		answered question	26
		skipped question	2






12. Who should be responsible for administration / oversight of the program?			
		Response Percent	Response Count
Municipalities		3.8%	1
Counties		15.4%	4
State of Colorado		50.0%	13
Manufacturers - consortium		15.4%	4
Retailers		0.0%	0
Federal Government		0.0%	0
Non-profit separately / specifically established		3.8%	1
Other (please specify)		11.5%	3
		Other (please specify)	8
		answered question	26
		skipped question	2





13. Who would you NOT want to see responsible for administration / oversight of the program?		
		Response Count
		23
		<i>answered question</i>
		23
		<i>skipped question</i>
		5





14. Should funds be collected just for the electronics waste recycling, or should the fees also cover some education or additional recycling initiatives? (check all that apply)			
		Response Percent	Response Count
Electronics recycling should be funded		63.0%	17
Education on recycling should also be funded		48.1%	13
Additional recycling efforts should also be funded		14.8%	4
Other (specify)		22.2%	6
		Other (please specify)	9
		<i>answered question</i>	27
		<i>skipped question</i>	1

15. Are there any other comments/questions you would like to share with the Electronics Waste Task Force?		
		Response Count
		10
		<i>answered question</i>
		10
		<i>skipped question</i>
		18






16. Do you consider your town/city or county to be a rural area?			
		Response Percent	Response Count
Yes		92.6%	25
No		7.4%	2
Not sure		0.0%	0
		answered question	27
		skipped question	1











17. Do your residents have convenient access to retail centers to take electronics back for recycling?			
		Response Percent	Response Count
Yes, all residents have convenient access		4.0%	1
Yes for most residents but not all		16.0%	4
Some residents do but most do not have access		8.0%	2
No, there is not convenient access		64.0%	16
Not sure		8.0%	2
		Comments?	6
		answered question	25
		skipped question	3

18. Do you believe citizens would be willing to mail back electronics for recycling?			
		Response Percent	Response Count
Yes, regardless of cost		0.0%	0
Yes, only if the cost was subsidized by the electronics producers/retailers		16.0%	4
Yes, only if it was completely free to mail back		44.0%	11
No, no matter what		24.0%	6
Not sure		20.0%	5
		Comments?	6
		answered question	25
		skipped question	3

19. Would your town/county be willing to facilitate electronics collection for recycling?			
		Response Percent	Response Count
Yes, definitely		32.0%	8
Yes, depending on cost		40.0%	10
Maybe		28.0%	7
No, definitely not		0.0%	0
Not sure		4.0%	1
		Comments?	7
		answered question	25
		skipped question	3

20. What would you consider "adequate access" to electronics recycling in a rural area? (Please do not link funding considerations - assume funding is a separate issue.)




		Response Percent	Response Count
A site at a County run facility		44.0%	11
A site at one retailer within the County		16.0%	4
Sites at 2-3 locations within a County (County and/or retailer or other)		56.0%	14
Mail-in only is adequate access for rural area		4.0%	1
Other, or "it depends" (specify)		8.0%	2
		Other (please specify)	5
		answered question	25
		skipped question	3






21. What part of the State are you located in?			Response Percent	Response Count
North east			15.4%	4
Front Range (Denver, Fort Collins area)			11.5%	3
Front Range (Colorado Springs area)			3.8%	1
East			7.7%	2
South east			11.5%	3
Central mountains			7.7%	2
Southern mountains			15.4%	4
Northern mountains			0.0%	0
Western slope			11.5%	3
South west			11.5%	3
North west			3.8%	1
		Other (please specify)		2
		answered question		26
		skipped question		2

22. About how many residents live in your county/community?

		Response Percent	Response Count
Less than 10,000		40.7%	11
10,001-20,000		7.4%	2
20,001-30,000		18.5%	5
30,001-50,000		7.4%	2
50,001-75,000		11.1%	3
75,001-100,000		0.0%	0
100,001-200,000		3.7%	1
200,001-300,000		7.4%	2
300,001-400,000		0.0%	0
400,001-500,000		3.7%	1
More than 500,000		0.0%	0
		<i>answered question</i>	27
		<i>skipped question</i>	1

23. How would you describe your community/county (please check all that apply)?			
		Response Percent	Response Count
Urban	<input type="checkbox"/>	3.6%	1
Rural	<input checked="" type="checkbox"/>	89.3%	25
Suburban	<input type="checkbox"/>	7.1%	2
Resort	<input type="checkbox"/>	25.0%	7
Tourist	<input type="checkbox"/>	46.4%	13
College	<input type="checkbox"/>	17.9%	5
Small town	<input type="checkbox"/>	35.7%	10
Small city	<input type="checkbox"/>	21.4%	6
Medium city	<input type="checkbox"/>	3.6%	1
Large city	<input type="checkbox"/>	3.6%	1
Other (please specify)			3
		<i>answered question</i>	28
		<i>skipped question</i>	0

24. Does your county or community have a publicly-owned landfill? (check all that apply)			
		Response Percent	Response Count
Yes, county owned		57.1%	16
Yes, community owned		7.1%	2
No publicly owned landfill		28.6%	8
Not sure		0.0%	0
Other		14.3%	4
		Other (please specify)	5
		answered question	28
		skipped question	0

25. Does your county or community have a publicly-owned recycling sorting facility (MRF)? (check all that apply)			
		Response Percent	Response Count
Yes, County-owned		21.4%	6
Yes, Community-owned		10.7%	3
No publicly-owned facility		46.4%	13
Not sure		3.6%	1
Other		17.9%	5
		Other (please specify)	8
		answered question	28
		skipped question	0